

### Davier Complet/Chargers

Power Supply/Chargers

Altronix AL125UL Series power-limited Power Supply/Chargers convert 115VAC 50/60Hz input into two individually PTC protected 12VDC or 24VDC outputs (see specifications). They are intended for use in applications requiring UL Listing for Access Control (UL294) and applications requiring an interface with Fire Alarm Control Panels.



### **Key Features**

- Two (2) 12VDC or 24VDC Class 2 Rated Power-Limited Outputs | Supervised Fire Alarm Disconnect
- Built-in charger for sealed lead acid or gel type batteries
- Instantaneous transfer to stand-by batteries
- Short circuit and overload protection
- AC input and unit status indicator on the front panel
- Normally Open [NO] trigger input

- Supervised Fire Alarm Disconnect (Latching with reset or Non-Latching)
- UL Listed in the U.S. and Canada
- NFPA and MEA Approved
- Lifetime Warranty

### AL125UL Series Power Supply Configuration Reference Chart

		10//00	10//00	OANDO	OAVDO	(4 hr. of St	pecifications and-by and of Alarm)	
Altronix Model Number	Input Rating	12VDC Max. Stand-By Load	12VDC Max. Alarm Load	24VDC Max. Stand-By Load	24VDC Max. Alarm Load	12VDC or 24VDC 4AH Battery	12VDC or 24VDC 7AH Battery	Accommodates Batteries
AL125UL	115VAC, 50/60Hz, 0.5A	- 1A	1A	1A	1A	- 0.5A / 1A	1A / 1A	One (1) 12VDC/7AH or two (2) 12VDC/4AH
AL125ULX								One (1) 12VDC/7AH or two (2) 12VDC/4AH
AL125ULP	24VAC, 40VA			0.5A	0.5A			Up to two (2) 12VDC/4AH
AL125ULE								Up to two (2) 12VDC/7AH



#### **AL125UL Series**

## Power Supply/Chargers

#### Specifications

Input

Voltage Varies, See Reference Chart

Outputs

Voltage 12VDC or 24VDC selectable
Current 1A power-limited continuous max.

Protection PTC

Other Filtered and regulated

**Battery Charging** 

Capacity Varies, See Reference Chart
Type Sealed lead acid or gel type
Failover Upon AC loss, instantaneous

Batteries are sold separately

Indicator (LED)

Unit Status Normal/No Output/Loss of AC/Triggered

**Agency Listings** 

UL294 Access Control

CSA Standard C22.2 No.205-M1983, Signal Equipment

NYC Department of Buildings Approved

#### Physical and Environmental

Dimensions (H x W x D) and Description

**AL125UL** (power supply, transformer, cam lock, and enclosure): **AL125ULP** (power supply, 24VAC/40VA plug-in transformer, cam lock, and enclosure):

**AL125ULE** (power supply, cam lock, and enclosure):

Enclosure:

8.5" x 7.5" x 3.5" (215.9mm x 190.5mm x 88.9mm)

Shipping:

13" x 10" x 7" (330.2mm x 254mm x 177.8mm)

**AL125ULX** (power supply, transformer, cam lock, and enclosure): Enclosure:

13.5" x 13" x 3.25" (342.9mm x 330.2mm x 82.6mm) Shipping:

15" x 13.875" x 4.75" (381mm x 352.4mm x 120.6mm) Enclosure accommodates up to two (2) 12VDC/7AH batteries

Weight (approx.)

) (11 )					
Model	Product Weight	Shipping Weight			
AL125UL	5.1 lb. (2.31 kg)	5.6 lb. (2.54 kg)			
AL125ULP	6.3 lb. (2.86 kg)	6.8 lb. (3.08 kg)			
AL125ULE	3.3 lb. (1.50 kg)	3.8 lb. (1.72 kg)			
AL125ULX	9.5 lb. (4.31 kg)	10.4 lb. (4.72 kg)			

Temperature

Operating: 0°C to 49°C (32°F to 120°F)
Storage: -20°C to 70°C (-4°F to 158°F)

Relative Humidity

85% +/- 5%

BTU/Hr. (approx.)

12VDC: 6 BTU/Hr. 24VDC: 6 or 12 BTU/Hr.



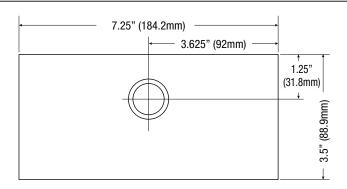
# **AL125UL Series**

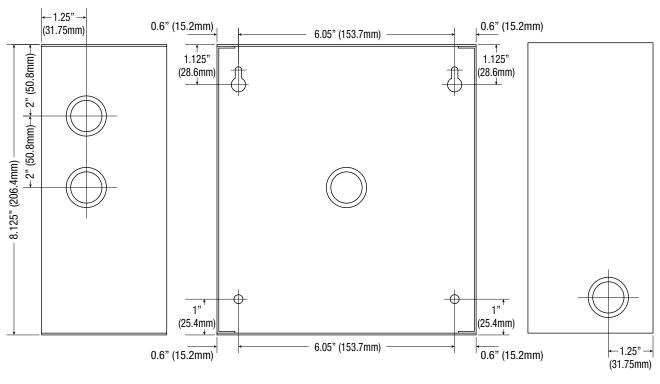
Power Supply/Chargers

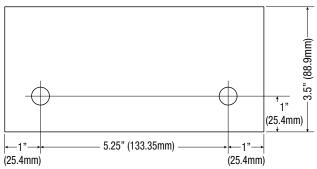
## **Dimensions and Drawing -**

AL125UL, AL125ULP, AL125ULE Dimensions (H x W x D approximate)

8.5" x 7.5" x 3.5" (215.9mm x 190.5mm x 88.9mm)







Lifetime Warranty



# **AL125UL Series**

Power Supply/Chargers

# **Dimensions and Drawing -**

## AL125ULX Dimensions (H x W x D approximate)

13.5" x 13" x 3.25" (342.9mm x 330.2mm x 82.6mm)

